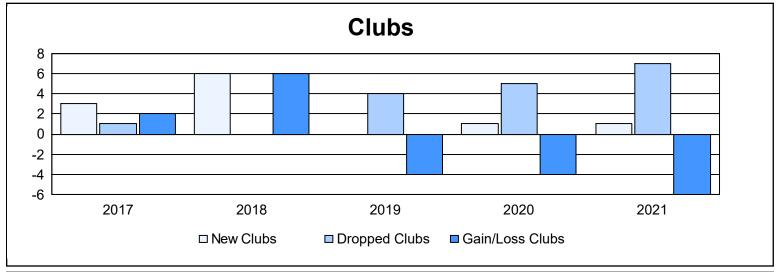
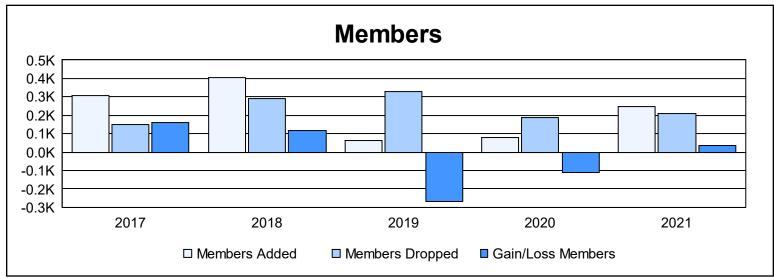
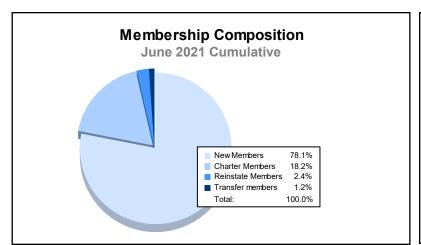
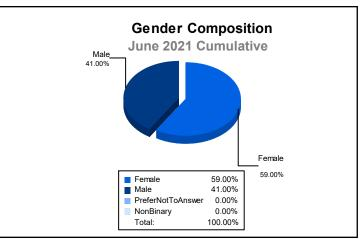
District O 1 As of June 2021 Cumulative

Year	New Clubs	Dropped Clubs	Gain/ Loss Clubs	New Members	Charter Members	Reinstate Members	Transfer Members	Total Member Added	Total Members Dropped	Gain/ Loss Members
2016-2017	3	1	2	213	86	4	3	306	148	158
2017-2018	6	0	6	241	140	22	4	407	291	116
2018-2019	0	4	-4	49	2	2	9	62	330	-268
2019-2020	1	5	-4	39	22	14	2	77	189	-112
2020-2021	1	7	-6	193	45	6	3	247	211	36
Average	2	3	-1	147	59	10	4	220	234	-14









MBR0065 Page 2 of 2 5/10/2022 2:54:04AM